

Urea Formaldehyde Moulding Compounds in China

The Third Edition August 2021

Researched & Prepared by:

Kcomber Inc. Copyright by Kcomber Inc. Any publication, distribution or copying of the content in this report is prohibited.



Contents

Executive summary	1
Methodology	2
1 Production of UFM in China	4
1.1 Product specification	4
1.2 Production technology	4
1.3 Production in the past years	6
1.4 Production in 2017–2020	7
2 Price of UFM	12
2.1 Price of powder type and granule type	12
2.2 Prices in 2012–2016	12
2.3 Prices in 2017–2020	13
2.4 Price trends in 2021–2024	14
3 Consumption pattern of UFM in China in 2020	15
3.1 Brief introduction to each end use section of UFM	15
3.1.1 Electric appliances	16
3.1.2 Dishware	17
3.1.3 Recreational equipment	17
3.1.4 Closestool cover board	18
3.1.5 Others	18
4 Market trends of UFM	19
5 Key factors and driving forces for the development of UFM in China	20
6 Future forecast on China's UFM in 2021–2024	21
7 Conclusion	23

LIST OF TABLES

Table 1.1-1 Definition of urea formaldehyde moulding compounds (UFM)
Table 1.1-2 Product specification of UFM in China
Table 1.3-1 Changes in capacity and number of UFM manufacturers in China, before 1990–2016
Table 1.3-2 List of manufacturers in China who have stopped UFM production, 2008–2016
Table 1.4-1 Capacity and output of active UFM manufacturers in China, 2020
Table 1.4-2 Capacity and output of UFM by region in China, 2020
Table 1.4-3 Manufacturers' UFM applications in China, 2020
Table 1.4-4 List of companies which stopped UFM production in China, 2017–2020



Table 6-1 List of projects completed construction or expected to be built up and put into operation in 2021–2024

LIST OF FIGURES

Figure 1.2-1 Flowchart of powder type UFM production Figure 1.2-2 Flowchart of granule type UFM production by transferred method Figure 1.4-1 Capacity and output of UFM in China, 2017–2020 Figure 1.4-2 Output distribution of UFM by region in China, 2020 Figure 2.1-1 Ex-works price of powder type UFM and granule type UFM, 2017–H1 2021 Figure 2.2-1 Ex-works price of powder type UFM and raw materials in China, 2012–2016 Figure 2.3-1 Ex-works price of powder type UFM and raw materials in China, 2017–2020 Figure 3.1-1 Consumption of UFM by end use segment in China, 2017–2020 Figure 3.1-2 Market share of UFM by end use segment in China, 2020 Figure 3.1.1-1 Consumption share of UFM in electric appliances by product in China, 2020 Figure 6-1 Forecast on demand for UFM in China, 2021–2024, tonne Figure 6-2 Forecast on UFM supply in China, 2021–2024, tonne



1. Introduction

Urea formaldehyde moulding compounds (UFM) appears as moulding compounds of thermoset, and is one of the moulding compounds of amine. Generally, there are two specifications for UFM in China, namely powder type and granule type. And the latter can be the post-processing product of the former, or as the direct products of urea and formaldehyde.

This report is the third edition of UFM in China published by CCM in 2021. After ten years' development, China's UFM market has changed a lot. The number of UFM manufacturers in China has decreased from about 38 in 2007 to about 16 as of late 2020. So, CCM has done deep research on China's UFM again to find more changes these years, such as production, price, consumption and technology. Details would be unfolded in this report as following aspects:

- ✓ Capacity and output of UFM in China, 2017–2020
- ✓ Major manufacturers of UFM in China, 2017–2020
- ✓ Ex-works price of UFM in China, 2017–2020
- ✓ Price trend of UFM in China
- ✓ Application of UFM in China, 2020
- ✓ Forecast on UFM supply and demand in China, 2021–2024



2. Methodology

This report is drafted by diverse methods as follows:

- Desk research

The sources of desk research are various, including published journals, government statistics, industrial statistics, Customs statistics, as well as information from the Internet. Obtained information has been compiled and analyzed. When necessary, checks will be made with Chinese suppliers regarding market information such as key producers, production and price trend, etc.

- Telephone interview

Extensive telephone interviews have been carried out in order to grasp the actual market situation of Urea Formaldehyde Moulding Compounds (UFM) in China.

Interviewees cover: Producers Traders Consumers Raw material suppliers

CCM contacted with the players in this industry through B2B websites and software.

- Data processing and presentation

The data collected and compiled were sourced from:

Published articles from periodicals, magazines and journals Statistics from governments and international institutes Telephone interviews with domestic suppliers, traders and industrial experts Third-party data providers Information from the Internet

Data obtained from various sources have been combined and cross-checked to make this report as precise and scientific as possible. Throughout the process, a series of internal discussions were made in order to analyze the data and have conclusions drawn.



3. Executive summary

China's urea formaldehyde moulding compounds (UFM) industry has developed for years and the competition in UFM market has become increasingly intense after 2007. The number of major UFM manufacturers decreased from about XXX in 2007 to about XXX as of late 2020. Most of the manufacturers are distributed in Zhejiang, Fujian, Guangdong, Jiangxi, Shandong provinces where the raw materials for UFM are abundant and many downstream consumers are located.

Currently, there are two types of UFM in China: the powder type UFM is mainly made from urea, formaldehyde and pulp; and the granule one is usually made from powder type UFM. With production technology continuously developing, granule type UFM can also be made directly from urea, formaldehyde and pulp in China at present.

Up to late 2020, the capacity of UFM in China was XXX t/a, and its output was about XXX tonnes. Most of UFM produced was powder type and about XXX of UFM capacity was held in the hands of the top four UFM manufacturers. Currently, Guangdong Rongtai Industry Co., Ltd. is still the largest one in China, with XXX t/a UFM capacity.

In 2019–2020, the price of UFM dropped along with declining prices of methanol and urea. Their prices have been expected to go up as the macro economy recovers and global demand may tend to improve. In H1 2021, the prices did increase in China. It seems that the price of UFM will see a slight increase in 2021–2022.

The total consumption volume of UFM in China was about XXX tonnes in 2020. UFM is mainly applied in electric appliances, consuming about XXX tonnes in 2020, about XXX of the national total, followed by recreational equipment, XXX; dishware, XXX; closestool cover board, XXX. The rest was used in button, ashtray, counting frame, etc.

UFM consumption in electric appliances will increase continually in the following years, prompted by the increasing housing decoration market in China. With increasing demand for UFM in China, more UFM will be produced in 2021–2024.



4. What's in this report?

As many manufacturers withdrew from the market, China's UFM capacity decreased from XXX t/a in 2017 to XXX t/a in 2020, but the output rose slightly. In 2020, China's UFM output increased to XXX tonnes.

•••

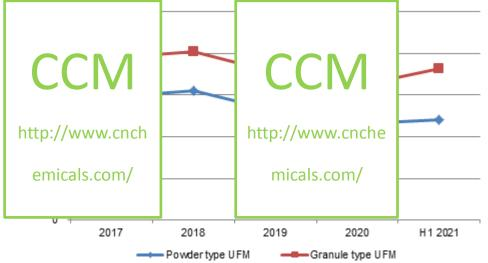
Table 1.4-1 Capacity and output of active UFM manufacturers in China, 2020
--

No.	Company Abbreviation		Specification		Conseitu	Output		
		Abbreviation	Location	Pow der type	Granule type	Capacity, t/a	Output, tonne	
1	Guangdong Rongtai	Guangdong	Guangdong	xxx	xxx	xxx xxx	xxx	xxx
	Industry Co., Ltd.	Rongtai	Province					
2	XXX	ххх	XXX	XXX	XXX	XXX	XXX	
3	XXX	XXX	XXX	XXX	XXX	XXX	XXX	
4	XXX	XXX	XXX	XXX	XXX	XXX	XXX	
5	XXX	XXX	ХХХ	XXX	XXX	XXX	XXX	

Source: CCM

•••





Source: CCM

• • •



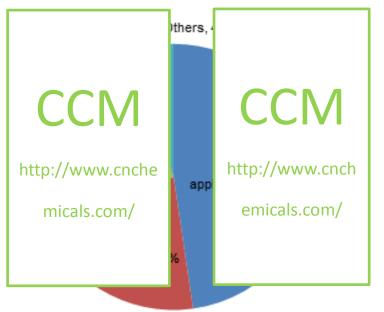


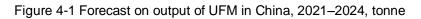
Figure 2.1-2 Market share of UFM in China by end use segment, 2020

Source: CCM

•••

Electric appliance is the largest application field of UFM in China, thanks to the large real estate and house decoration markets. In 2020, about XXX of UFM was used in this field in China, taking up about XXX of the national total consumption.

•••





www.cnchemicals.com



If you want more information, please feel free to contact us Tel: +86-20-37616606 Fax: +86-20-37616968 Email: econtact@cnchemicals.com